

BASICS OF BEEF



WHO MAKES UP THE BEEF COMMUNITY?

91% FARMS AND RANCHES ARE FAMILY OWNED

80%

FEEDYARDS ARE **FAMILY OWNED**

700K


CATTLE FARMS, RANCHES AND FEEDYARDS IN THE U.S. TODAY

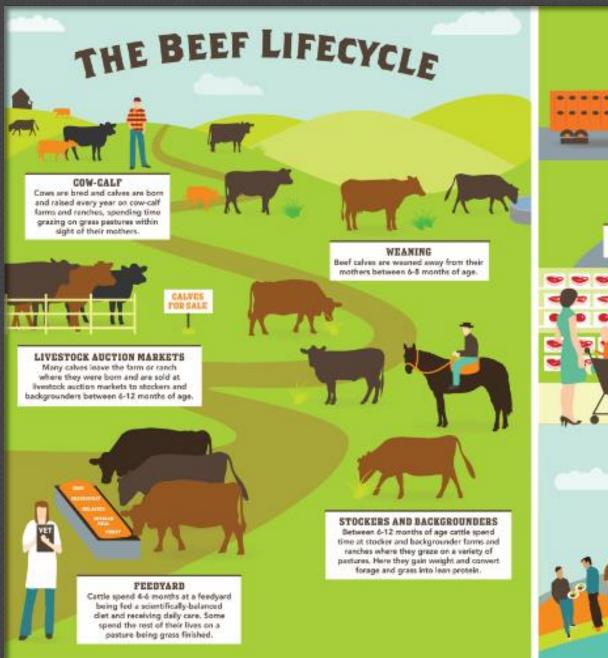
HEAD OF CATTLE


AVERAGE U.S. BEEF COW HERD

VAST MAJORITY OF U.S. FEEDYARDS Less than 1,000 HEAD









THE BEEF LIFECYCLE FROM FARM TO FORK



MOST UNIQUE AND COMPLEX LIFECYCLE OF ANY FOOD IT TAKES FROM 2-3 YEARS TO BRING BEEF FROM FARM TO FORK



LIFECYCLE BEGINS



Cow-Calf



COWS GIVE BIRTH
TO ONE CALF/YEAR



CALVES WEIGH
BETWEEN 60-100
POUNDS AT BIRTH



CALVES LIVE OFF
MOTHER'S MILK AND
GRAZE ON
GRASS PASTURE



CALVES WEANED AT 6-8 MONTHS



Stockers & Backgrounders



CAN BE SOLD AT LIVESTOCK
AUCTION BETWEEN 6-12
MONTHS OF AGE



MOST CATTLE MOVE TO FEEDYARD AND ARE GRAIN-FINISHED



GRAZE ON GRASS AS THEY
CONVERT FORAGE AND
GRASS INTO LEAN PROTEIN



SOME GRAZE ON GRASS FOR ENTIRE LIVES AND ARE GRASS-FINISHED



VET

Feedyard

BALANCED DIET IN FEEDYARD

ROUGHAGE



GRASS & HAY

GRAIN



WHEAT, CORN & SOYBEAN MEAL

LOCAL RENEWABLE FEED SOURCES



TOPS OF SUGAR BEET PLANTS



POTATO PEELINGS



CITRUS PULP



VETERINARIANS, NUTRITIONISTS AND CATTLE RANCHERS WORK TOGETHER



GRAIN IN CATTLE DIETS
PROVIDES NEEDED ENERGY
FOR MUSCLE GROWTH



CATTLE IN FEEDYARDS
TYPICALLY SEPARATED INTO
GROUPS OF 50-100 ANIMALS



EFFICIENT GROWTH MINIMIZES IMPACT ON LAND, WATER AND FEED RESOURCES



AMPLE ROOM TO WALK, RUN, PLAY AND LIE DOWN





Packing Plant



BEEF CATTLE
MARKET WEIGHT =

1,200-1,400 POUNDS



USDA INSPECTS

100% of the beef in facilities operating under federal inspection



BEEF'S POSITIVE ECONOMIC IMPACT

24.8 BILLION POUNDS

PERYEAR



1.4 MILLION + FULL-TIME JOBS

\$188 BILLION IN OUTPUT DIRECTLY AND INDIRECTLY

\$88.25 BILLION

IN FARM GATE RECEIPTS



CONTRIBUTIONS TO STATE ECONOMIES

THE TOP 5 STATES FOR NUMBER OF FARMS AND RANCHES

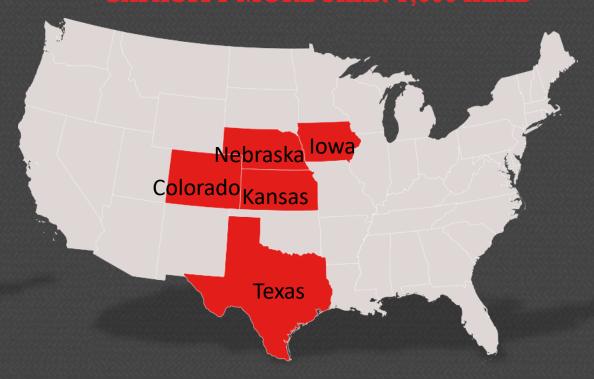
RAISING CATTLE



THE TOP 5 STATES FOR NUMBER OF

CATTLE IN FEEDYARDS WITH

CAPACITY MORE THAN 1,000 HEAD





U.S. BEEF EXPORTS

BEEF IS EXPORTED TO MORE THAN

COUNTERIES



FOR A TOTAL VALUE OF

\$6.302 BILLION

TOP EXPORT MARKETS



JAPAN



CANADA



MEXICO



SOUTH KOREA





CONTRIBUTIONS TO THEIR COMMUNITY





NEARLY

WITH YOUTH


ORGANIZATIONS





TO CIVIC ORGANIZATIONS







94% **VOTE**

COMPARED TO JUST 64% OF GENERAL POPULATION



50% HAVE RUN FOR ELECTED OFFICE

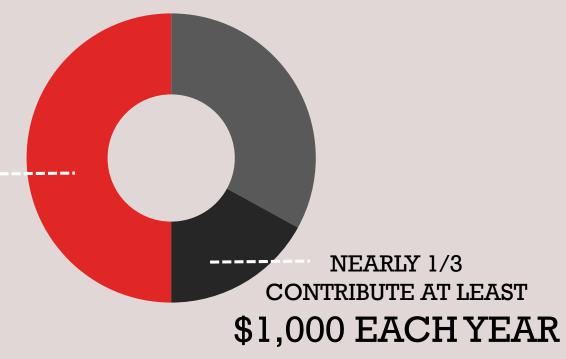
AND 81% HAVE BEEN **ELECTED TO SERVCE**





CONTRIBUTIONS TO THEIR COMMUNITY

\$500 ANNUALLY
TO LOCAL AND
NATIONAL CHARITIES





COMMITMENT TO SUSTAINABLE BEEF

WORLD'S POPULATION
TO SWELL TO

9 BILLION

PEOPLE BY 2050



FOOD OUTPUT WILL NEED TO INCREASE

BY ABOUT 70%

BEEF COMMUNITY LOOKING TO

CONTINUALLY IMPROVE

TO MEET THE DEMAND



RESOURCES

- Dynamic Infographic: The Beef Lifecycle: From Farm to Fork
- Video: How Beef Goes from Pasture to Plate
- Blog Series: Meet Your Rancher Series
- Infographic: Grass-Finished or Grain-Finished





BASICS OF BEEF

Ehank Gou

[INSET EMAIL ADDRESS OF PRESENTER]

For more information visit www.FactsAboutBeef.com



Funded by the Beef Checkoff.